

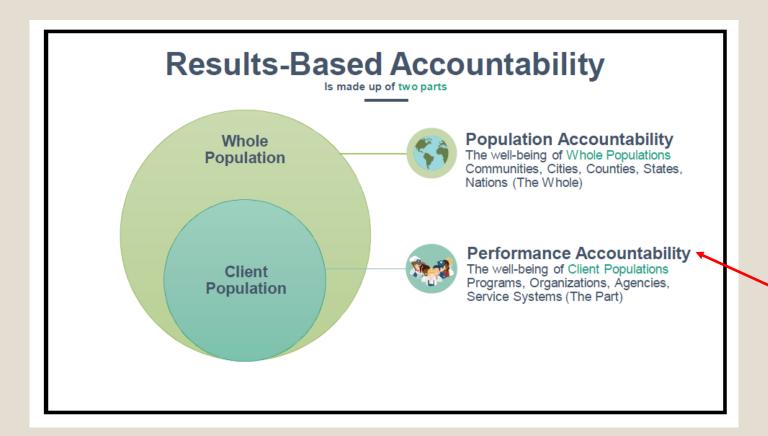
Improving the data herd one performance "moo-sure" at a time

Results-Based Accountability

This section is an introduction to Results-Based Accountability, a process being utilized for part of the evaluation of the School Health Professional Grant



To remember how RBA works, just think "2, 3 and 5."

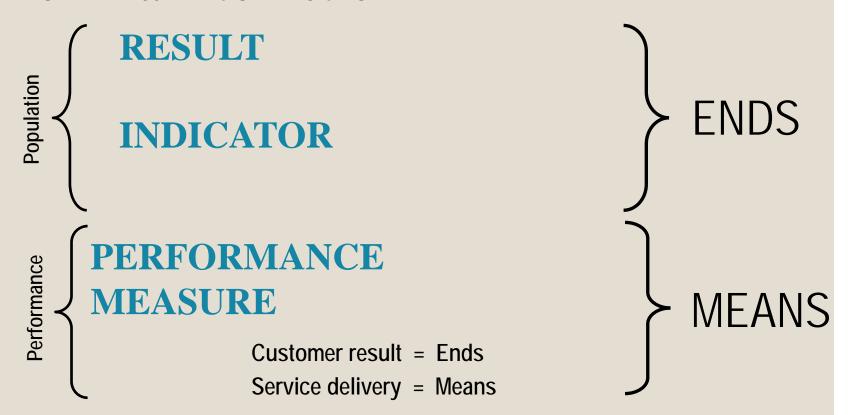


RBA has 2 parts. Your SHPG can immediately impact Performance Accountability (via services, trainings, etc. for students, parents and staff).

START WITH THE END

To improve programs, RBA recommends starting with the "ends" in mind. Start with thinking, "what are the conditions of well-being in schools that you would like to see?" You can then use RBA as a data-driven method to help plan actions to improve your program.

From Ends to Means From Talk to Action



- Again, start with the "ends", which will help improve the "means" (e.g., services and supports, trainings, etc.).
- To improve the means, RBA includes a data-driven quality improvement process, which is covered in the Section 'How to Do Turning-the-Curve Thinking.'

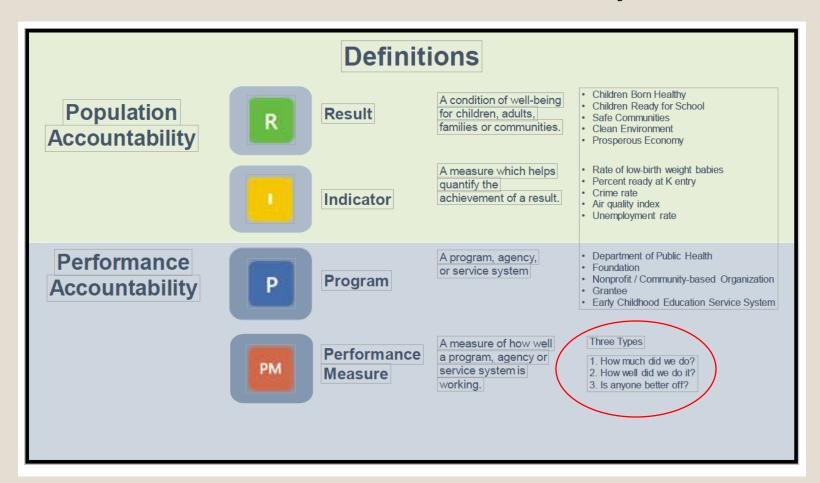
School Health Professional Grant Logic Model January 2021

Overarching Goal: All students in Colorado thrive by building their physical, mental, behavioral, and emotional health and are free from substance use

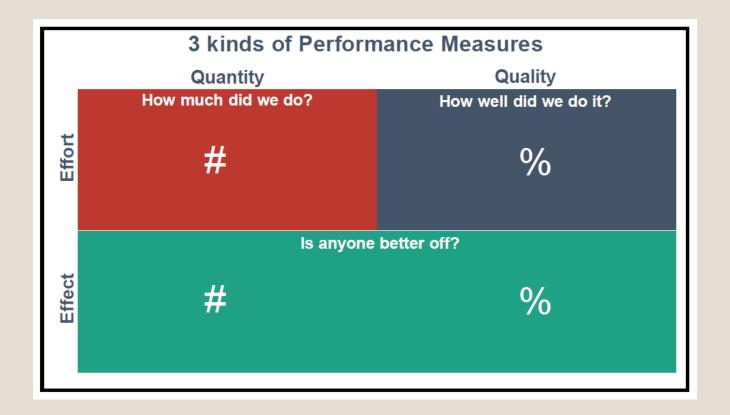
PRIORITIES	INPUTS	GRANTEE'S OUTPUTS		OUTCOMES		IMPACT
		Strategies	For Whom	Short Term	Medium Term	Long Term***
Increase the presence of SHPs in schools to provide substance use prevention and behavioral health care to students Implement prevention education and provide evidence-based resources to school staff, students and families Reduce barriers for enrolled students, who are at risk for substance use, to access services provided by community-based organizations for treatment and counseling	Senate Bill 14-215, Article 96, SHPG funding CDE Staff SHPG grantees Comprehensive Health Standards	Hire SHPs to enhance capacity	School staff; school community K-12 Students and families in SHPG funded schools SHPG partners Those serviced /supported by SHPG	Increased number of School Health	SYSTEMS LEVEL** Improvements in:	Increased attendance and decreased truancy
		Enhance behavioral health knowledge, literacy/capacity through professional development Enhance school culture and climate Increase awareness, reduce stigma,		Professionals* in schools Improved behavioral health programs and curriculum that include Social-Emotional Learning (SEL) Improved knowledge of behavioral health among school staff, school-aged youth and families (and communities)	Tiered services within MTSS implementation Culturally and linguistically appropriate services Behavioral health referral systems School culture and climate Trauma-informed practices Whole School, Whole Child, Whole Community STUDENT LEVEL*** Increased positive attitudes toward school academics Increase in students with trusted adults to go to for help with a serious problem Decreased drug-related behavior incidents Increase in student's SEL skills	Decreased suspensions/ expulsion rates Decreased dropout rates Increased graduation and completion rates Improved school culture and climate
		reduce barriers, and promote positive behavioral health Enhance evidence-based programs, services and supports		Improved access to behavioral health resources, training, interventions, services and supports Enhanced school-family-		Engagement in social interpersonal relationships (SEL) Lower rates of students who report suicide attempts/bullying
		Administer a BH/MH screener		community partnerships for behavioral health		A sustainable and replicable school-based system for supporting the promotion, education, intervention, and treatment of youth behavioral health
		Improve community collaborations		Sustain the goals and objectives of the plan to achieve the outcomes		
		Plan for sustainability		Sustainable FTE	Physical well-heing	

The SHPG logic model can provide some guidance. In RBA terms:

- The "ends" are Student Level Medium-Term Outcomes and Impacts.
- The "means" are Grantee's Outputs and Short-Term Outcomes.



- Population Accountability is measured using Student Population Indicators
- Performance Accountability is measured using three types of Performance Measures

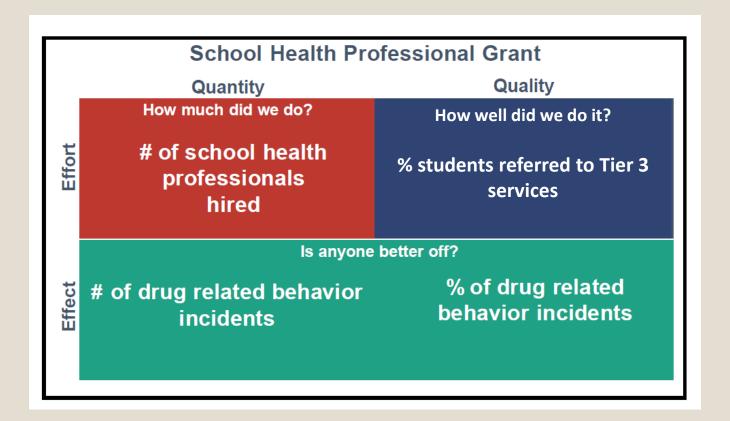


Using easy abbreviations, the 3 kinds of Performance Measures are:

How Much?

How Well?

Better Off?



Here are examples of PMs used in the SHPG's Results Reports organized into the three types- How Much?, How Well? and Better Off?

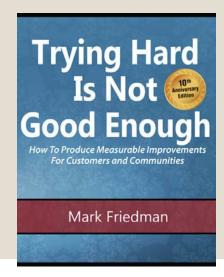
Acknowledgements


The materials for this training are from the work of:

Mark Friedman- Developer of Results-Based Accountability

Some on-line resources are:

- www.raguide.org
- www.resultsaccountability.com
- https://clearimpact.com







"Never doubt that a small group of thoughtful, committed citizens can change the world; indeed, it's the only thing that ever has."

Margaret Mead